PNL1X4-LKFS 1X4 Back-Lit LED Panel - LKFS



Project:	
Type:	
Catalog #:	

STANDARD











FEATURES

- Field selectable 3500k (warm/neutral white), 4000k (neutral white), & 5000k (cool white) color temperatures.
- Long-life LEDs provide 144,000 hours of operation with at least 70% of initial lumen output (L_{70}), and 44,000 hours with at least 90% of initial lumen output (L₉₀).*
- Selectable lumen outputs range from 2,600 to 4,000 nominal lumens.
- Uniform illumination with no visible LED pixilation.
- Universal 120-277 AC voltage (50-60Hz) is standard.
- 0-10vdc dimming drivers are standard.
- Power factor > 90.
- Total harmonic distortion < 20%.
- Color rendering index > 80.
- Aluminum frame and steel housing backplate.
- PMMA (polymethyl methacrylate) LED lenses for optimal light distribution, efficiency and longevity.
- Easy installation in new construction or retrofit.
- Standard earthquake clips provide secure installation in grid ceilings.
- Optional emergency drivers are available.
- Standard mounting options include recessed mounting in grid ceilings, or suspended mounting using attached hanging brackets. For mounting in plaster or other hard ceiling, see Mounting Kits.

Contact factory for other color temperatures and lumen packages. **L₇₀ hours are IES TM-21-11 calculated hours.

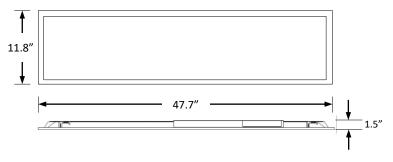
WARRANTY & LISTINGS

- cULus for damp locations and insulated ceilings (Type IC-rated). Suitable for ambient temperatures from -20°C to 40°C (-4°F to 104°F).
- DLC approved.
- Flicker-free per IEEE1789-2015 (no observable adverse effects of flicker at 100% light output level).
- Complies with FCC Part 15, class B.
- Surge immunity protection = 1kV.
- 5-year warranty of all electronics and housing.

MOUNTING KITS

- Optional Surface Mount Kits (SMKT-14) and Flange Mounting Kits (FLANGEKIT14-ET) provide for installation on plaster or other hard
- Optional Cable Mounting Kits (PNL-CM) provide additional security. as well as suspended mounting.

DIMENSIONS



Weight: 6 lbs.

ORDERING INFORMATION

Example: PNL1X4-40L-LKFS-EM5

Series	Maximum Lumens		Lumen Output/ Color Temperature		Emergency Driver ¹		Accessories Order Separately		
PNL1X4	40L	LKFS*	Selectable Lumens	Selectable CCT	EM5	650 lumens	DWS-010-T	0-10v dimmer, toggle	
			2,600 lm 3500 3,400 lm 4000	,		EM10 EM13 Blank	1,300 lumens 1,690 lumens No emergency driver	DWS-010-D	switch 0-10v dimmer, decora switch
		*Field selectable	4,000 lm	5000K	Biarik	The emergency arrect	IP710-DLZ	0-10v dimmer, button switch	

¹ See list of emergency drivers (page 3).

PNL1X4-LKFS 1X4 Back-Lit LED Panel - LKFS



ELECTRICAL DATA

Series	Measurements	Low Lumens			Mid Lumens			High Lumens		
		3500K	4000K	5000K	3500K	4000K	5000K	3500K	4000K	5000K
PNL1X4-LKFS	Lumens	2584	2729	2656	3425	3713	3531	4085	4342	4218
	Watts	20	19	20	28	27	28	35	33	34
	Efficacy	127	140	132	122	137	127	117	131	123
	Input Current (A)	120V = 0.17A	120V = 0.16A	120V = 0.17A	120V = 0.23A	120V = 0.23A	120V = 0.23A	120V = 0.29A	120V = 0.28A	120V = 0.28A
		240V = 0.08A	240V = 0.08A	240V = 0.08A	240V = 0.12A	240V = 0.11A	240V = 0.12A	240V = 0.15A	240V = 0.14A	240V = 0.14A
		277V = 0.07A	277V = 0.07A	277V = 0.07A	277V = 0.10A	277V = 0.10A	277V = 0.10A	277V = 0.13A	277V = 0.12A	277V = 0.12A

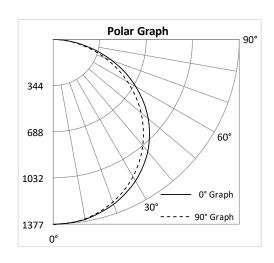
PHOTOMETRIC DATA

PNL1X4-40L-LKFS

Luminaire Data

Description	Back Lit Panel 1X4 40L 5K - LKFS
Total Lumens	4,218
Input Wattage	34
Efficacy (Im/W)	123
Spacing Criterion (0-180°)	1.32
Spacing Criterion (90-270°)	1.28

Zonal Lumen Summary							
Zone	Lumens	%Fixt					
0-20°	506	12.0%					
0-30°	1,085	25.7%					
0-40°	1,796	42.6%					
20-50°	2,044	48.4%					
40-70°	1,995	47.3%					
0-60°	3,246	77.0%					
0-80°	4,117	97.6%					
0-90°	4,213	99.9%					
90-180°	5	0.1%					
0-180°	4.218	100.0%					



PNL1X4-LKFS

1X4 Back-Lit LED Panel - LKFS



COMPATIBLE EMERGENCY DRIVERS*

Emergency Driver Part Number	BLEM-CP-5C		BLEM-CP-10C		BLEM-CP-13C		Donation
Model	Watts	EM Lumens	Watts	EM Lumens	Watts	EM Lumens	Runtime
PNL1X4-40L-LKFS	5	650	10	1300	13	1690	90 MINS.

^{*} Suitable for ambient temperatures above 0°C (32°F).

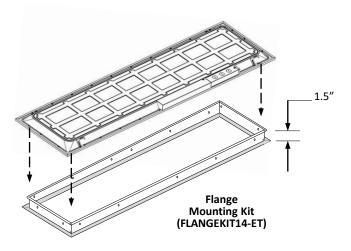
COMPATIBLE DIMMERS & CONTROLS

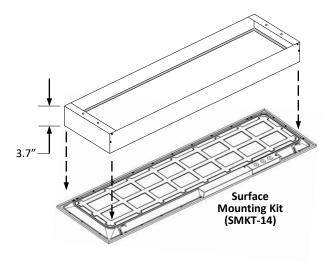
Manufacture	Model Number	Dimming Range	Load Switching Capacity
Best Lighting	DWS-010V-T	10%-100%	600W
Best Lighting	DWS-010V-D	10%-100%	600W
Leviton	IP710-LFZ	10%-100%	1200W
Lutron	DVSTV	10%-100%	450W



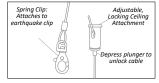
MOUNTING MEANS – ORDER SEPARATELY

- Optional surface mounting kits (SMKT-14) mounts below the ceiling.
- Optional flange mounting kits provide for recessed installation on plaster or other hard ceilings. Attach Flange Mount Kit (FLANGEKIT14-ET) to ceiling joists or other stationary structures, and the panel is mounted flush to the ceiling.
- Optional cable mounting kits provide additional security, as well as suspended mounting. Attach one end of the Cable Mount Kit (PNL-CM) to luminaire earthquake clips using spring clips, and attach the other end to stationary structures using the adjustable, locking ceiling attachment (see picture below right).





Cable Mounting Kit (PNL-CM)



Cable Mount Kit:

- Spring Clip
- Adjustable, locking ceiling attachment